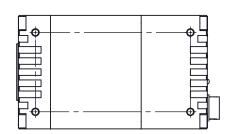
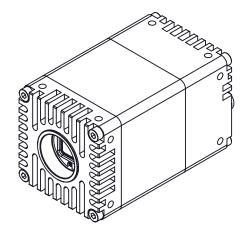
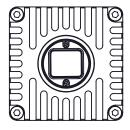
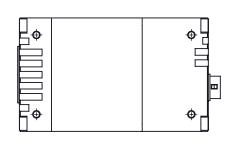
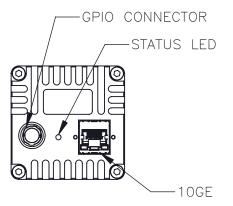
	16X M4.0X0.7-6H\$\tilde{6}.0 0.24 B2.0 4 PL GPIO CONNECTOR STATUS LED
0 INITIAL RELEASE	82.0 A GPIO CONNECTOR STATUS LED
	82.0 A GPIO CONNECTOR STATUS LED
	82.0 A GPIO CONNECTOR STATUS LED
√ ଲାାା।।।।।।	
BARREL LENGTH - "A" (+0.1/-0.3) SENSOR C-MOUNT CS-MOUNT IMX250/255 0.93 -	TOLERANCES UNLESS OTHERWISE SCALE DWG NO STATED: 1.1 ORYX—001—R1 1.1 OF 3 1

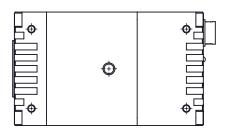














PROPRIETARY AND CONFIDENTIAL
THE INFORMATION CONTAINED IN THIS DRAWING IS
THE SOLE PROPERTY OF FILE INTEGRATED IMAGING
SOLUTIONS. ANY REPRODUCTION IN PART OR
WHOLE WITHOUT THE WRITTEN PERMISSION OF FLIR INTEGRATED IMAGING SOLUTIONS IS PROHIBITED.



TOLERANCES


STATED: X.XX ±0.10 X.XXX ±0.020 ANGLES ±0.5° ALL DIMENSIONS IN MM MACHINE FINISH 1.6μM ALL DIMENSIONS IN MM SIZE TITLE

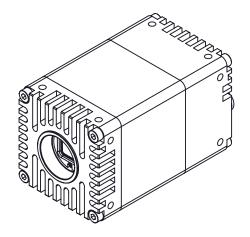
UNLESS OTHERWISE

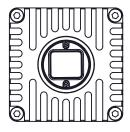
SCALE DWG NO 1:1 ORYX-001-R1 SHEET 2 OF 3

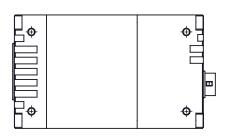
REV

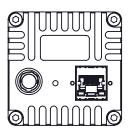
A ORYX C-MOUNTING

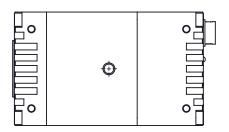














PROPRIETARY AND CONFIDENTIAL
THE INFORMATION CONTAINED IN THIS DRAWING IS
THE SOLE PROPERTY OF FILE INTEGRATED IMAGING
SOLUTIONS. ANY REPRODUCTION IN PART OR
WHOLE WITHOUT THE WRITTEN PERMISSION OF FLIR INTEGRATED IMAGING SOLUTIONS IS PROHIBITED.



TOLERANCES

UNLESS OTHERWISE STATED:

SCALE DWG NO

1:1 ORYX-001-R1

SHEET 3 OF 3

REV

X.XX ±0.10 X.XXX ±0.020 ANGLES ±0.5° ALL DIMENSIONS IN MM MACHINE FINISH 1.6μM ALL DIMENSIONS IN MM SIZE TITLE A ORYX C-MOUNTING