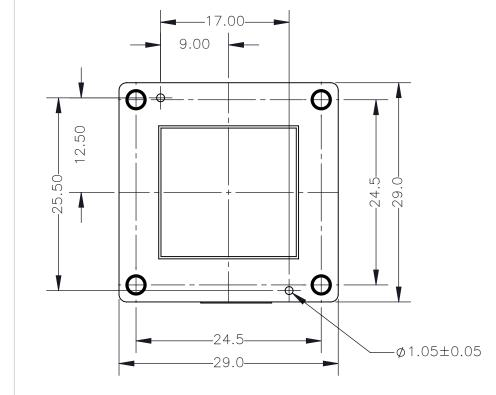
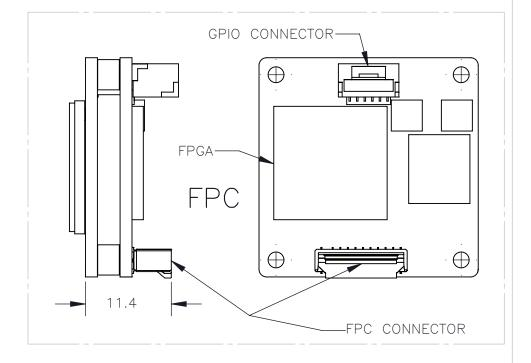
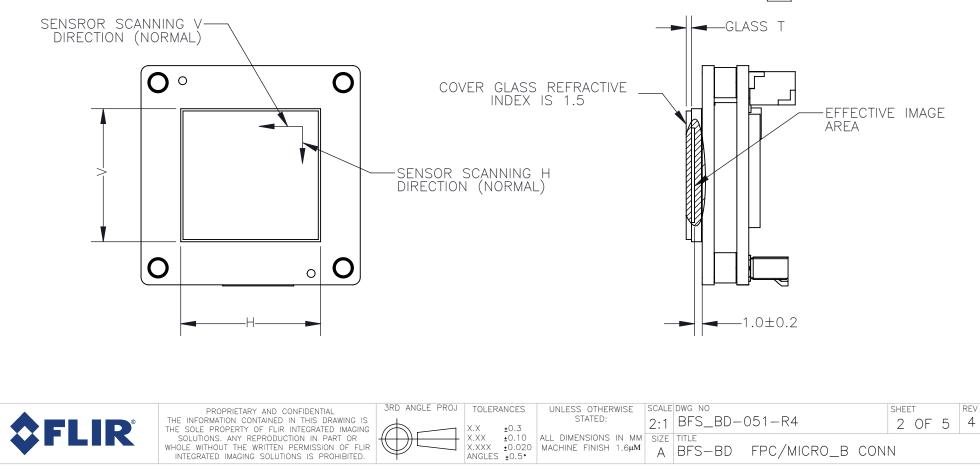
REVISIONS						
REV.	DESCRIPTION	DATE	DONE BY			
0	INITIAL RELEASE	04.MAY.18	DANIEL			
1	ADDED BFS-U3-32S4M/C-BD2, BFS-U3-31S4M/C-BD2 AND BFS-U3- 88S6M/C-BD2 SPECIFICATIONS	27.APR.20	DAVID			
2	ADDED SENSOR DIMS FOR MODELS 50S5, 88S6, 122S6, 63S4,16S2	14.DEC.20	DAVID			
3	ADDED IMX421 BFS-U3-28S5	30.JUN.22	GUS			
4	ADDED IMX547 BFS-U3-50S4	01.AUG.23	DAVID			

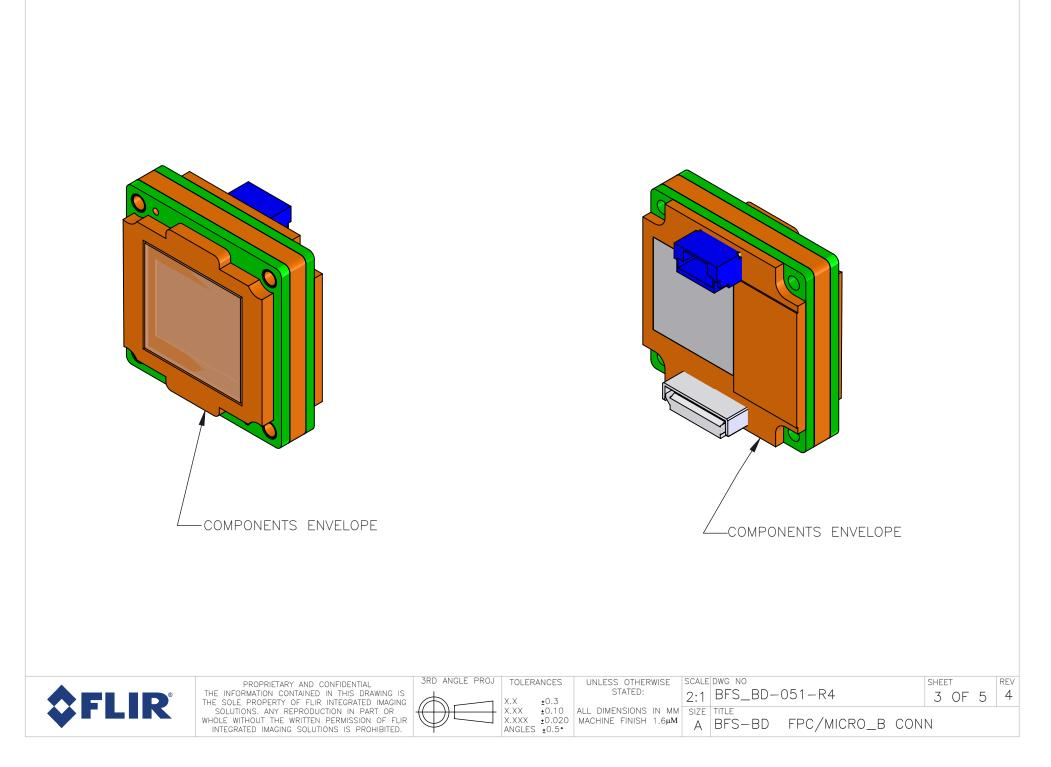


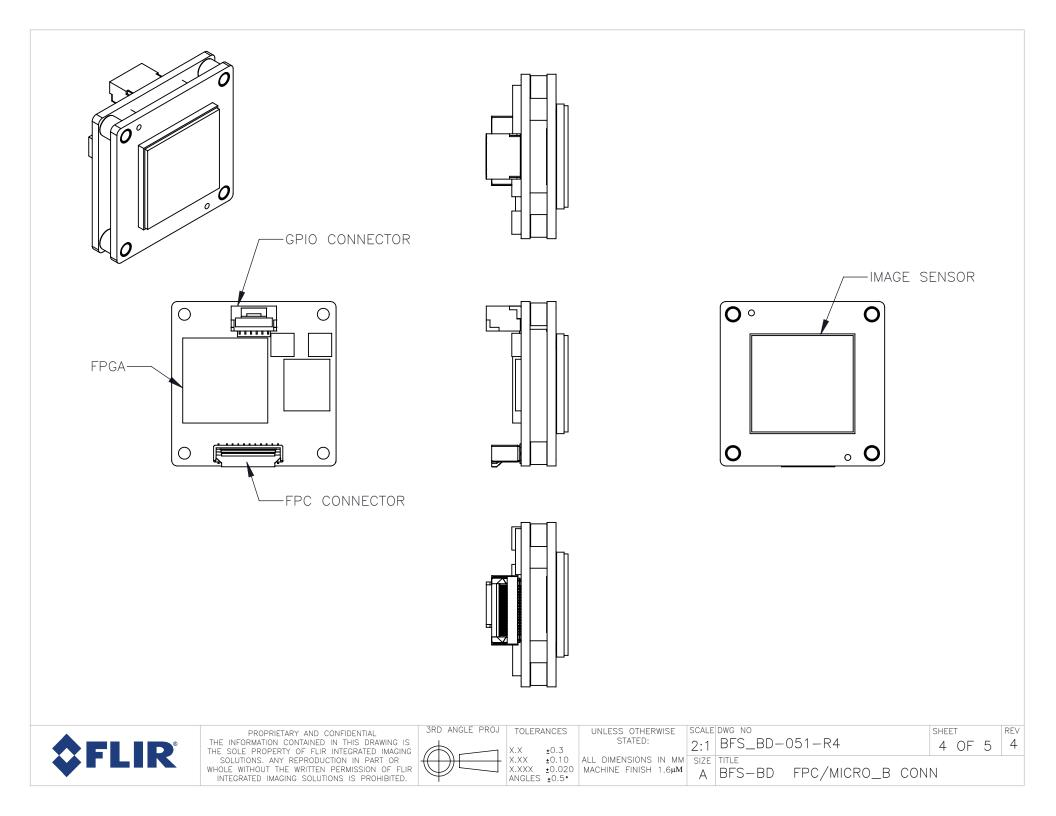


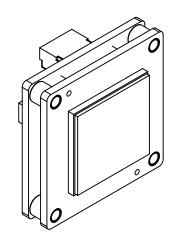


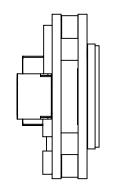
CAMERA MODEL	SENSOR	CONNECTOR	H (mm)	V(mm)	GLASS T (mm)	]
BFS-U3-51S5M/C-BD2	IMX250	FPC	18.5	17.6	0.7	_
BFS-U3-50S5M/C-BD2	IMX264	FPC	18.5	17.6	0.7	
BFS-GE-16S2M/C-BD2	IMX273	FPC	14.0	14.0	0.7	
BFS-U3-200S6M/C-BD2	IMX183	FPC	20.0	16.8	0.5	
BFS-U3-32S4M/C-BD2	IMX252	FPC	18.5	17.6	0.7	
BFS-U3-31S4M/C-BD2	IMX265	FPC	18.5	17.6	0.7	
BFS-U3-88S6M/C-BD2	IMX267	FPC	23.0	20.0	0.7	
BFS-GE-50S5M/C-BD2	IMX264	FPC	18.5	17.6	0.7	
BFS-GE-88S6M/C-BD2	IMX267	FPC	23.0	20.0	0.7	] 2
BFS-GE-122S6M/C-BD2	IMX304	FPC	23.0	20.0	0.7	
BFS-U3-63S4M/C-BD2	IMX178	FPC	15.0	12.5	0.5	
BFS-U3-122S6M/C-BD2	IMX304	FPC	23.0	20.0	0.7	
BFS-U3-16S2M/C-BD2	IMX273	FPC	14.0	14.0	0.7	
BFS-U3-28S5M/C-BD2	IMX421	FPC	20.0	16.8	0.5	
BFS-U3-50S4M/C-BD2	IMX547	FPC	20.0	16.8	0.5	] 🐴

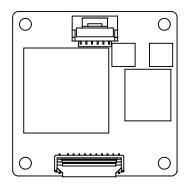


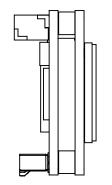


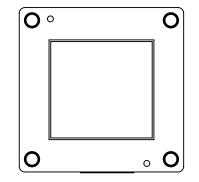


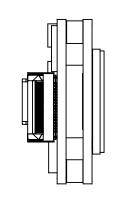














PROPRIETARY AND CONFIDENTIAL THE INFORMATION CONTAINED IN THIS DRAWING IS THE SOLE PROPERTY OF FLIR INTEGRATED IMAGING SOLUTIONS. ANY REPRODUCTION IN PART OR WHOLE WITHOUT THE WRITTEN PERMISSION OF FLIR INTEGRATED IMAGING SOLUTIONS IS PROHIBITED.

3RD ANGLE PROJ TOL X.X X.XX X.XX ANGL

ERA	ANCES	UNLESS OTHER	WISE	SCALE	DWG NO		SHEET	
	±0.3	STATED:		2:1	BFS_BD	-051-R4	5 OF 5	
		ALL DIMENSIONS						
X _ES	±0.020 ±0.5°	MACHINE FINISH	1.6µM	А	BFS-BD	FPC/MICRO_B COM	١N	

REV

4