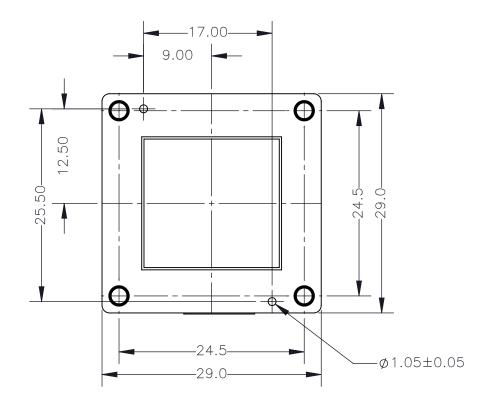
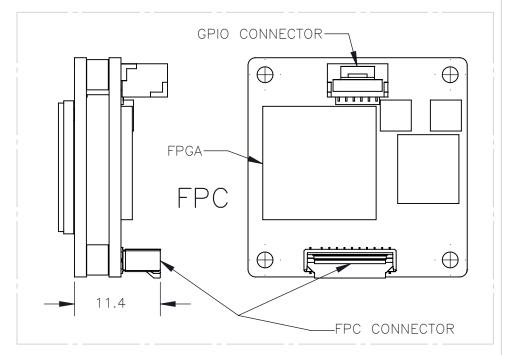
REVISIONS							
REV.	DESCRIPTION	DATE	DONE BY				
0	INITIAL RELEASE	04.MAY.18	DANIEL				
1	ADDED BFS-U3-32S4M/C-BD2, BFS-U3-31S4M/C-BD2 AND BFS-U3-88S6M/C-BD2 SPECIFICATIONS	27.APR.20	DAVID				
2	ADDED SENSOR DIMS FOR MODELS 50S5, 88S6, 122S6, 63S4,16S2	14.DEC.20	DAVID				









TOLERANCES

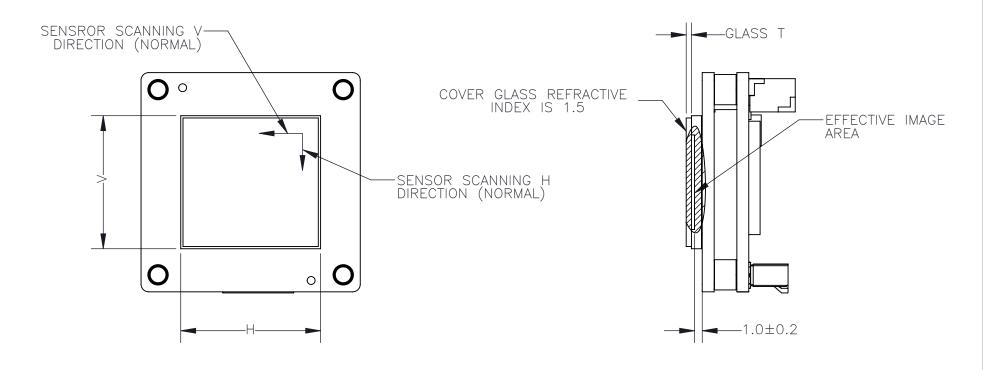
STATED: X.XX ±0.10 ALL DIMENSIONS IN MM X.XXX ±0.020 MACHINE FINISH 1.6μM ALL DIMENSIONS IN MM SIZE TITLE

SCALE DWG NO UNLESS OTHERWISE

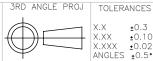
2:1 BFS\_BD-051-R0

REV SHEET 2 1 OF 5

						_
CAMERA MODEL	SENSOR	CONNECTOR	H (mm)	V(mm)	GLASS T (mm)	
BFS-U3-51S5M/C-BD2	IMX250	FPC	18.5	17.6	0.7	1
BFS-U3-50S5M/C-BD2	IMX264	FPC	18.5	17.6	0.7	
BFS-GE-16S2M/C-BD2	IMX273	FPC	14.0	14.0	0.7	
BFS-U3-200S6M/C-BD2	IMX183	FPC	20.0	16.8	0.5	
BFS-U3-32S4M/C-BD2	IMX252	FPC	18.5	17.6	0.7	
BFS-U3-31S4M/C-BD2	IMX265	FPC	18.5	17.6	0.7	1/1
BFS-U3-88S6M/C-BD2	IMX267	FPC	23.0	20.0	0.7	1/1
BFS-GE-50S5M/C-BD2	IMX264	FPC	18.5	17.6	0.7	2
BFS-GE-88S6M/C-BD2	IMX267	FPC	23.0	20.0	0.7	2
BFS-GE-122S6M/C-BD2	IMX304	FPC	23.0	20.0	0.7	
BFS-U3-63S4M/C-BD2	IMX178	FPC	15.0	12.5	0.5	
BFS-U3-122S6M/C-BD2	IMX304	FPC	23.0	20.0	0.7	
BFS-U3-16S2M/C-BD2	IMX273	FPC	14.0	14.0	0.7	<u>/2</u>
					-	/2







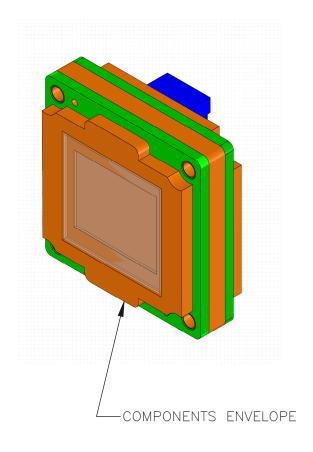
X.X	+0.3
X.XX	+0.10
X.XXX	+0.020
ANGLES	+0.5°
ANGLES	±0.5

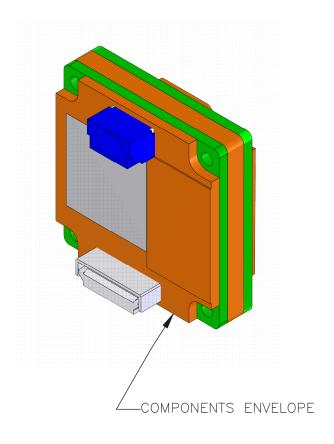
UNLESS OTHERWISE STATED: MACHINE FINISH 1.6μM

ALL DIMENSIONS IN MM SIZE TITLE

SCALE DWG NO 2:1 BFS\_BD-051-R0

REV SHEET 2 2 OF 5









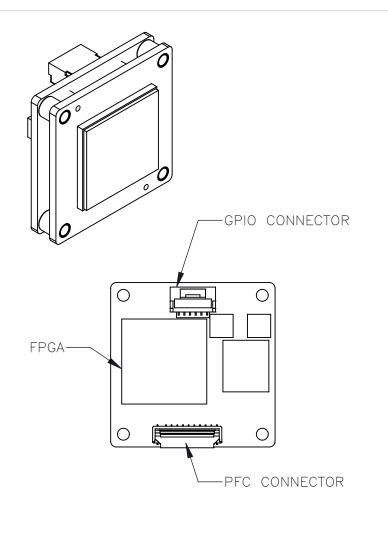
X.XX ±0.10 ALL DIMENSIONS IN MM SIZE TITLE X.XXX ±0.020 MACHINE FINISH 1.6 \( \mu \) A BFS

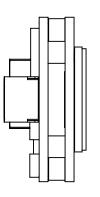
TOLERANCES

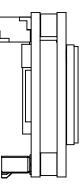
UNLESS OTHERWISE | SCALE DWG NO STATED:

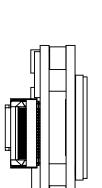
2:1 BFS\_BD-051-R0

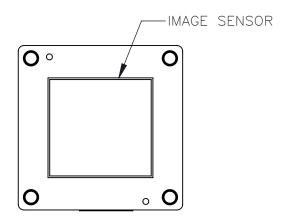
SHEET REV 3 OF 5















TOLERANCES

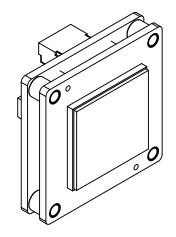
UNLESS OTHERWISE STATED:

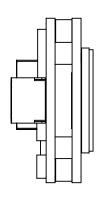
X.XX ±0.10 X.XXX ±0.020 ANGLES ±0.5° ALL DIMENSIONS IN MM MACHINE FINISH 1.6μM ALL DIMENSIONS IN MM SIZE TITLE

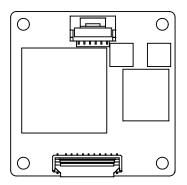
SCALE DWG NO

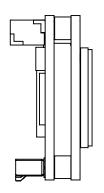
2:1 BFS\_BD-051-R0

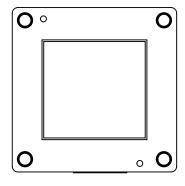
SHEET REV 2 4 OF 5

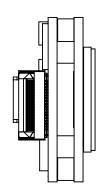
















X.XX ±0.10 X.XXX ±0.020 ANGLES ±0.5° ALL DIMENSIONS IN MM MACHINE FINISH 1.6μM

TOLERANCES

UNLESS OTHERWISE STATED:

ALL DIMENSIONS IN MM SIZE TITLE

SCALE DWG NO 2:1 BFS\_BD-051-R0 SHEET REV 2 5 OF 5